

Precise and reliable measurement, optimization and management.

YAGEO Nexensos

Sensors for the efficient and responsible use of resources.

YAGEO Nexensos Precise, reliable, and optimized measurement



As a specialist in high-precision temperature measurement, YAGEO Nexensos, with more than 100 years of experience, is the global market leader in thin-film platinum sensor technology.

With our portfolio of sensors, capable of performing highly accurate measurements over the temperature range of -196 °C to +1000 °C in gases, liquids and solids, we provide advanced standard and customized solutions.

The most important application areas include the automotive, household appliance, process technology, energy production and energy management, electronics and life science fields. Our solutions help protect the environment, promote the efficient use of energy, facilitate precision analysis, and help to maximize safety in these fields.

In this brochure for you:

partner for your goals	Page 4
olutions for key technologies	Page 5
chnical principles	Page 6
ensor Elements with wire leads	Page 10
atinum Sensors for electronic circuits	Page 25
ensor Elements on a PCB	Page 34
olutions and Sensor Modules for	
istomized applications	Page 38

YAGEO Nexensos

A partner for your goals



Innovation as a matter of principle

Our customers are invited to utilize our innovative technology and vast experience in the field of platinum thinfilm technology. As a development partner and solutions provider, in close cooperation with our customers, we continually create innovative products and applications with impressive performance and efficiency. Our track record? Millions of sensors, operating world-wide, every day.

YAGEO Nexensos

Advanced solutions for the key technologies of today and tomorrow

Automotive:

- Designed and produced with direct customer dialog
- Constant product optimization based on customers' needs
- Compliance with statutory emissions requirements
- Reduction of fuel consumption Increased vehicle operational safety thanks to precise sensor technology operating up to +1050°C



Extended component service life

Technology with vision

As pioneers in industrial precious metal processing, and specialists in platinum-based temperature measurement, you can count on YAGEO Nexensos for extensive expertise, technological experience and a nearly unlimited bandwidth of possible applications. We help ensure that your large-scale production is fast and stable, with continuous improvement always in mind.





Quality and responsibility

The million-fold mass production of high-precision sensors requires comprehensive quality assurance. To insure that our customer's strictest quality requirements are met, the ISO/TS 16949 automotive quality management system is followed. In addition, extensive methods relating to anticipatory quality planning are used.

For quality with a future, look for Made in Germany.

Process technology:

- Dependable process management
- Reduction of maintenance costs and downtime Cost-effective standard products in Pt thin-film

technology

High-precision sensors for specialized customer requirements



Electronics:

- Precise temperature measurement
- Automated assembly
- Compensation for component thermal drift effects
- High-volume production at low-cost
- Standardized characteristic curve DIN EN 60751
- AECQ 200 certified products



Household appliances:

- Individually customized sensor solutions High quality final products
- Extremely reliable and durable Pt sensor technology
- Cost-effective high volume production

Energy production and energy management

- Temperature monitoring for alternative and conventional energy production
- Heat management and energy conservation
- Application-specific, cost-optimized solutions
- Cost savings achieved via simple mounting capability
- Cost-effective products mass-produced in Pt thin-film technology

Life science:

- Biocompatibility
- Heater-sensor combinations and multi-sensor platforms for customer-specific applications Ramp-up capability for large-scale
- production



Platinum Temperature Sensors in Operation Technical principles

The change in electrical resistance of a platinum sensing element is precisely defined by the temperature; as a result, this relationship can be utilized for thermometry. The relationship is listed in the table of basic values for Pt 100 (TC = 3850 ppm/K).

Some of the parameters that influence platinum thin-film sensors over their service life are as follows:

Measurement currents and self-heating

The supply current heats the platinum thin-film sensor. The resulting temperature measuring error is defined by: $\Delta T = P^*S$ where P, the power loss = I²R and S, the self-heating coefficient in K/mW. The self-heating coefficients are specified in the data sheets for the individual products. Self-heating is dependent on thermal contact between the platinum thin-film sensor and the surrounding medium. If the heat transfer to the environment is efficient, higher measurement currents can be used. Platinum thin-film sensors have no low limits for measurement current. The optimal measurement current is greatly dependent upon the specific parameters of the application.

General recommendations for test current:

100 Ω:	0.3 to max. 1.0 mA
500 Ω:	0.1 to max. 0.7 mA
1000 Ω:	0.1 to max. 0.3 mA
2000 Ω:	0.1 to max. 0.3 mA
10000 Ω:	0.1 to max. 0.25 mA

Basic values for 100 Ω platinum temperature sensors as per DIN EN 60751 (TS90) TC = 3850 ppm/K

°C	Ω	Ω/° C									
-200	18.52	0.432	+70	127.08	0.383	+340	226.21	0.352	+610	316.92	0.320
-190	22.83	0.429	+80	130.90	0.382	+350	229.72	0.350	+620	320.12	0.319
-180	27.10	0.425	+90	134.71	0.380	+360	233.21	0.349	+630	323.30	0.318
-170	31.34	0.422	+100	138.51	0.379	+370	236.70	0.348	+640	326.48	0.317
-160	35.34	0.419	+110	142.29	0.378	+380	240.18	0.347	+650	329.64	0.316
-150	39.72	0.417	+120	146.07	0.377	+390	243.64	0.346	+660	332.79	0.315
-140	43.88	0.414	+130	149.83	0.376	+400	247.09	0.345	+670	335.93	0.313
-130	48.00	0.412	+140	153.58	0.375	+410	250.53	0.343	+680	339.06	0.312
-120	52.11	0.409	+150	157.33	0.374	+420	253.96	0.342	+690	342.18	0.311
-110	56.19	0.407	+160	161.05	0.372	+430	257.38	0.341	+700	345.28	0.310
-100	60.26	0.405	+170	164.77	0.371	+440	260.78	0.340	+710	348.38	0.309
-90	64.30	0.403	+180	168.48	0.370	+450	264.18	0.339	+720	351.46	0.308
-80	68.33	0.402	+190	172.17	0.369	+460	267.56	0.338	+730	354.53	0.307
-70	72.33	0.400	+200	175.86	0.368	+470	270.93	0.337	+740	357.59	0.305
-60	76.33	0.399	+210	179.53	0.367	+480	274.29	0.335	+750	360.64	0.304
-50	80.31	0.397	+220	183.19	0.365	+490	277.64	0.334	+760	363.67	0.303
-40	84.27	0.396	+230	186.84	0.364	+500	280.98	0.333	+770	366.70	0.302
-30	88.22	0.394	+240	190.47	0.363	+510	284.30	0.332	+780	369.71	0.301
-20	92.16	0.393	+250	194.10	0.362	+520	287.62	0.331	+790	372.71	0.300
-10	96.09	0.392	+260	197.71	0.361	+530	290.92	0.330	+800	375.70	0.298
0	100.00	0.391	+270	201.31	0.360	+540	294.21	0.328	+810	378.68	0.297
+10	103.90	0.390	+280	204.90	0.358	+550	297.49	0.327	+820	381.65	0.296
+20	107.79	0.389	+290	208.48	0.357	+560	300.75	0.326	+830	384.60	0.295
+30	111.67	0.387	+300	212.05	0.356	+570	304.01	0.325	+840	387.55	0.294
+40	115.54	0.386	+310	215.61	0.355	+580	307.25	0.324	+850	390.48	0.293
+50	119.40	0.385	+320	219.15	0.354	+590	310.49	0.323	-	-	-
+60	123.24	0.384	+330	222.68	0.353	+600	313.71	0.322	-	-	-

For additional tables for 500 Ω and 1000 Ω elements, please visit www.yageo-nexensos.com

Accuracy tolerance classification

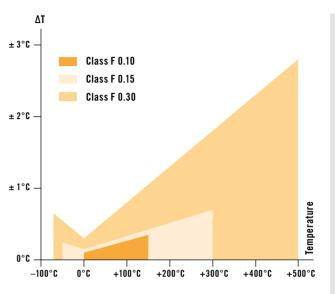
YAGEO Nexensos supplies platinum thin-film sensors in accordance with DIN EN 60751 in the accuracy tolerance classifications F 0.60, F 0.30, F 0.15 and F 0.10 (see table below for limit variations for 100 Ω platinum sensors). Proportially limited tolerances are based on:

Tolerance classific		
Tolerance according to DIN EN 60751 2009–05	Tolerance according to DIN EN 60751 1996-07	Temperature range
F 0.10	Klasse 1/3 B	0°C to +150°C
F 0.15	Klasse A	–50 °C to +300 °C
F 0.30	Klasse B	–70 °C to +500 °C
F 0.60	Klasse 2B	–70 °C to +500 °C

Platinum thin-film sensors can also be selected in tolerance groups with a maximum $\Delta T = 0.1$ K over a range of 0 °C to +100 °C. For applications with high price sensitivity, other accuracy tolerances are also available.

Limit variations for 100 Ω platinum sens

Temp. °C		Limit va	ariations				
	Class	F 0.15	Class F 0.3				
	°C	Ω	°C	Ω			
-200	±0.55	±0.24	±1.3	±0.56			
-100	±0.35	±0.14	±0.8	±0.32			
0	±0.15	±0.06	±0.3	±0.12			
+100	±0.35	±0.13	±0.8	±0.30			
+200	±0.55	±0.20	±1.3	±0.48			
+300	±0.75	±0.27	±1.8	±0.64			
+400	±0.95	±0.33	±2.3	±0.79			
+500	±1.15	±0.38	±2.8	±0.93			
+600	±1.35	±0.43	±3.3	±1.06			
+650	±1.45	±0.46	±3.6	±1.13			
+700	_	_	±3.8	±1.17			
+800	_	_	±4.3	±1.28			
+850	_	-	±4.6	±1.34			



Tolerances of base values for Pt temperature sensors are specified in DIN EN 60751.

Thermal response times

The thermal response time is the time required by a platinum thin-film sensor to react to a step change in temperature. The response time value is specified for a particular percentage of the temperature change. DIN EN 60751 recommends that response time values be specified for 50% and 90% of the step change. $t_{0.5}$ and $t_{0.9}$ for water and air flows of 0.4 or 2.0 meters/ second are indicated on the data sheets. Conversion to other media and speeds can be carried out with the aid of the VDI/VDE 3522 manual.

Thermo-electric effect

Platinum thin-film sensors generate virtually no electromotive power.

Vibration and impact

Platinum thin-film sensors are solid-state components and are extremely resistant to vibration and impact. The qualifying factor is normally the mounting method. The testing of well mounted platinum thin-film sensors has confirmed typical performance as follows:

Vibration resistance:	40g over a range
	from 10 Hz to 2 kHz
Shock resistance:	100g, 8ms half sine

Platinum Temperature Sensors in Operation Technical principles

General electrical parameters of the sensor elements

Inductance:	<1µH
Capacitance:	1 to 6 pF
Insulation resistance:	>100 M Ω at +20 °C
	>2 M Ω at +500 °C
High-voltage strength:	>1000 V at +20 °C
	>25 V at +500 °C

Mechanical load capability

Platinum thin-film sensors are sensitive to mechanical loads that may, under extreme conditions, lead to a rupture or chipping of the glass cover or the ceramic substrate. Improper handling or unsuitable mounting processes may lead to permanent changes to the measurement signal.

During manufacture, the connection wires are subjected to pull and tear tests for quality assurance purposes

Repeatability

YAGEO Nexensos platinum thin-film sensors are characterized by a high degree of signal repeatability.

Long-term stability

The aging effects on temperature sensors as a result of longterm operation or temperature shock may have a negative influence on the precision and reproducibility of the sensor signal. Long-term stability is therefore of the greatest importance.

Platinum thin-film sensors are the most stable thin-film sensors available due to the chemical stability and homogeneity of platinum. Depending upon operating conditions, the resistance changes after 5 years of operation at +200 °C are typically less than 0.04 %. The standard test conditions include exposure times of 250, 500, and 1000 hours. Additional long-term tests, and shock tests, adapted to the customer's needs, are also available.

Climate and humidity

A double glass layer and glass-ceramic fixing drop reliably protect the sensor element from environmental influences. Measurements show that climatic and humidity variations do not have an impact on the measurement accuracy of sensor elements.

Circuit design

Platinum thin-film sensors are typically operated with a continuous current. For energy conservation reasons (accumulator or battery operation, for example), a switched measuring current may also be used. The voltage output signal is a function of the Rt resistance (V=IR). The simple quadratic function of the platinum thin-film sensor characteristic curve and the feasibility of a simple linear approximation allows for easy linearisation of the measurement signal.

Connection

Standard 2-lead circuits may result in a loss of accuracy. Therefore, 3 or 4-lead circuits are recommended:

- When longer extension cables are used, especially if significant resistance (including temperature dependent resistance) is added by the cable
- When platinum thin-film sensors with narrower tolerances are used

• When significant electromagnetic interference is present

Storage

Platinum thin-film sensors must not be exposed to caustic or corrosive conditions. The storage information specified for each type should be followed.

Cleaning

Platinum thin-film sensors are cleaned before packing and further cleaning is normally not required. Should cleaning be required after mounting, most conventional industrial processes can be used, including immersion in a liquid bath. We recommend the use of residue-free cleaning agents.

Handling

Platinum thin-film sensors are precision components, and should be handled carefully during mounting. Metal holders, clamps or other rough gripping devices should not be used. Plastic tweezers are recommended for working with sensor elements. The supply leads should not be bent near the body of the platinum thin-film sensor. Frequent repositioning of the supply leads should be also avoided.

Connection technology

The best results are achieved with welding processes (resistance welding, laser welding etc.) or soldering (soft, hard solder). When using hard solder, the platinum thinfilm sensor body must not not heated above the maximum nominal temperature rating for the element. In general, to avoid damage, the soldering time for hard solder should be less than three seconds. Crimping and ultrasonic sealing is also possible.

- When crimping, steps should be taken to avoid high contact resistance at the junction.
- With ultrasonic sealing, the leads must be bent out of the plane of the platinum thin-film sensor in order to prevent interior damage.
- For the SMD and TO92 series, processing via wave or reflow soldering processes is recommended.


Adhesion and embedding

When bonding, embedding, powder encapsulating or coating platinum thin-film sensors, it is important to coordinate the thermal expansion coefficients of the different materials that are used to avoid mechanical stress that may affect the sensor signal.

The embedding materials should be chemically neutral. The position of a connected platinum thin-film sensor should under no circumstances be subsequently corrected by sliding its body. YAGEO Nexensos's MR series is already recast in a ceramic casing. The TO92 series is cast in plastic.

All standard sensors in this catalog are RoHS and REACH compliant, according to current legislation.





Sensor Elements with wire leads

Platinum Temperature Sensor Type C (Cryo) Temperature range –196 °C to +150 °C

Vibration resistance

At least 40 g accelera-

tion at 10 to 2000 Hz,

depending on mounting

Shock resistance

mounting method

Measuring current

At 100 Ω: 0.3 to 1.0 mA

At 1000 O:

0.1 to 0.3 mA

be considered)

(self-heating has to


At least 100 g accel-

eration with 8 ms half sine wave, depending on

method









Maximum precision, long-term stability and high resistance make platinum thin-film temperature sensors the sensor of choice in a wide variety of technology sectors.

Driven by our own stimulus for innovation, and motivated by the high demands of our customers, we work constantly further develop and innovate our platinum thin-film technology. The result is a large product portfolio of platinum temperature sensors for measuring temperatures from -196 °C to +1000 °C with standard resistance values from 100 to 10000 Ω .

The ability to meet high standards and quality demands require the best raw materials, high manufacturing precision and exclusive sensor know-how. This expertise produces sensors that make accurate measurements on a day-to-day basis, millions of times. Excellent chemical and mechanical stability, resistance to moisture, air and other environmental factors result in measurements reproducible and reliable over thousands of cycles.

Our demanding customers apply these advantages by using our sensors to advance the state-of-the-art of their own products. We, as an experienced development partner, are the first port of call for our customers worldwide.

Applications

Cryo applications (analytical equipment, chemical and power generation plants, as well as aerospace)

Specification DIN EN 60751

Tolerance class Class F 0.3

Nominal resistances 100Ω and 1000Ω at 0°C

Temperature coefficient 3850 ppm/K

Lead wire AgPd leads

Connection technology

Suitable for soft soldering (Note application temperature of the solder)

>100 M Ω at +20°C/+150°C Storage life

Insulation resistance

At least 12 months (in original packaging)

Long-term stability

Typical R₀-drift 0.03 % after 1000 h at +150 °C

Tolerance class F 0.3 over the temperature range –196 $^\circ$ C to +150 $^\circ$ C

	Nan	ne	Order number		Dime	nsions	in mr	ı	Self-heating	ting Response time in second			nds
Туре	Design	Nominal	Plastic box/Plastic bag	L	W	Н	LL	LØ	Ice water 0 °C	Water: v	= 0.4 m/s	Air: v =	2 m/s
		resistance							in K/mW	t _{0.5}	t _{0.9}	t _{0.5}	t _{0.9}
С	420	Pt 1000	32207502	3.9	1.9	1.0	15	0.25	0.3	0.08	0.25	3.50	15
С	220	Pt 100	32207399	2.3	1.9	1.0	10	0.25	0.4	0.06	0.20	3.00	13

Tolerances in mm:

L: ± 0.15 • W: ± 0.2 • H: + 0.3/-0.2 • LL: ± 1.0 • LØ: ± 0.02



10

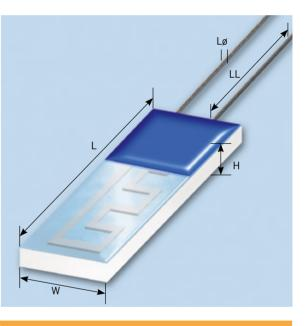
Supply range


The standard types listed in the catalog with their various features are the most frequently used designs. They can be obtained at short notice and at reasonable prices.

Non-standard versions are available for special applications.

Contact us!







Platinum Temperature Sensor Type L (Low) Temperature range -50 °C to +400 °C

Type L (Low)

Applications

HVAC, process industry; designed for all applications, where good soft solderability is required

Specification DIN EN 60751

Tolerance class

Class F 0.1 Class F 0.15 Class F 0.3

Nominal resistances

 $100~\Omega$ and $1000~\Omega$ at 0°C

Temperature coefficient 3850 ppm/K

Lead wire AgPd leads

Connection technology

Suitable for soft soldering (Note application temperature of the solder)

Long-term stability

Typical R₀-drift 0.04 % after 1000 h at +400 °C

Vibration resistance

At least 40 g acceleration at 10 to 2000 Hz, depending on mounting method

Shock resistance

At least 100g acceleration with 8 ms half sine wave, depending on mounting method

Insulation resistance > 100 M Ω at +20 °C; > 2 MΩ at +400 °C

Measuring current At 100 Ω: 0.3 to 1.0 mA

At 1000 Ω: 0.1 to 0.3 mA (self-heating has to be considered)

Storage life

At least 12 months (in original packaging)

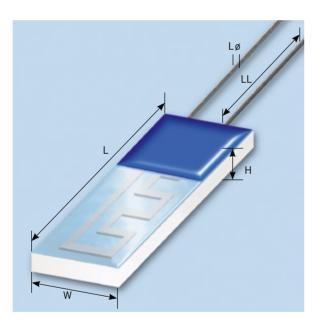


The standard types listed in the catalog with their various features are the most frequently used designs. They can be obtained at short notice and at reasonable prices.

Non-standard versions are available for special applications.

Contact us!





Tolerance Class F 0.3 over the temperature range -50 °C to +400 °C

Name Order number					Dime	nsions	in mm	l	Self-heating	Response time in seconds				
Туре	Design	Nominal	Plastic bag	L	W	Н	LL	LØ	Ice water 0 °C	Water: $v = 0.4 \text{ m/s}$		m/s Air: v =		
		resistance							in K/mW	t _{0.5}	to.9	t _{0.5}	to.9	
L	1020	Pt 1000	32207710	9.5	1.9	1.0	10	0.25	0.2	0.12	0.30	6.0	20	
L	420	Pt 1000	32207704	3.9	1.9	1.0	10	0.25	0.3	0.08	0.25	3.5	15	
L	416	Pt 100	32207440	3.9	1.5	1.0	10	0.25	0.4	0.07	0.25	3.2	14	
L	220	Pt 100	32207400	2.3	1.9	1.0	10	0.25	0.4	0.06	0.20	3.0	13	
L	220	Pt 1000	32207733	2.3	1.9	1.0	10	0.25	0.4	0.06	0.20	3.0	13	
L	220 P	Pt 100	32207608	2.3	2.0	1.4	10	0.25	0.4	0.20	0.30	3.0	9	

Name Order number					Dime	nsions	in mr	ı	Self-heating	Res	ponse time	e in secon	ds
Туре	Design	Nominal	Plastic bag	L	W	Н	LL	LØ	Ice water 0 °C	Water: v = 0.4 m/s		s Air: v = 2 m/	
		resistance							in K/mW	t _{0.5}	t _{0.9}	t _{0.5}	t _{0.9}
L	1020	Pt 1000	32207581	9.5	1.9	1.0	10	0.25	0.2	0.12	0.30	6.0	20
L	420	Pt 1000	32207582	3.9	1.9	1.0	10	0.25	0.3	0.08	0.25	3.5	15
L	416	Pt 100	32207583	3.9	1.5	1.0	10	0.25	0.4	0.07	0.25	3.2	14
L	220	Pt 100	32207584	2.3	1.9	1.0	10	0.25	0.4	0.06	0.20	3.0	13

To	lerance	Class F 0.1	over the temperature rang	;e –0°1	C to +	150°C							
	Nan	ne	Order number		Dime	nsions	in mr	ı	Self-heating	Res	ponse time	e in secor	ıds
Туре	Design	Nominal	Plastic bag	L	W	Н	LL	LØ	Ice water 0 °C	Water: v	= 0.4 m/s	Air: v =	: 2 m/s
		resistance							in K/mW	t _{0.5}	t _{0.9}	t _{0.5}	t _{0.9}
L	420	Pt 1000	32207587	3.9	1.9	1.0	10	0.25	0.3	0.08	0.25	3.5	15
L	220	Pt 100	32207588	2.3	1.9	1.0	10	0.25	0.4	0.06	0.20	3.0	13



Tolerances in mm: L: ± 0.15 • W: ± 0.2 • H: + 0.3/-0.2 • LL: ± 1.0 • LØ: ± 0.02

Platinum Temperature Sensor Type LN (Low) Temperature range -50 °C to +400 °C

Type LN (Low)

Applications

HVAC, process industry; designed for all applications, where good soft solderability is required

Specification DIN EN 60751

Tolerance class

Class F 0.15 Class F 0.3

Nominal resistances

 $100~\Omega$ and $1000~\Omega$ at 0°C

Temperature coefficient 3850 ppm/K

Lead wire

Ni-silver-plated

Connection technology

Suitable for soft soldering (Note application temperature of the solder)

Long-term stability

Typical R₀-drift 0.04 % after 1000 h at +400 °C

Vibration resistance

At least 40 g acceleration at 10 to 2000 Hz, depending on mounting method

Shock resistance

At least 100g acceleration with 8 ms half sine wave, depending on mounting method

Insulation resistance > 100 M Ω at +20 °C; > 2 MΩ at +400 °C

Measuring current

At 100 Ω: 0.3 to 1.0 mA

At 500 Ω: 0.1 to 0.7 mA

At 1000 Ω: 0.1 to 0.3 mA (self-heating has to be considered)

Storage life

At least 12 months (in original packaging)

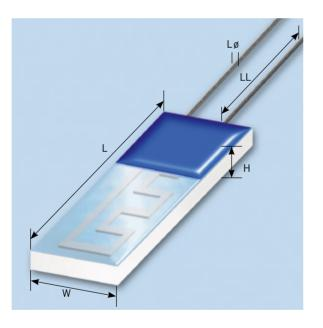


The standard types listed in the catalog with their various features are the most frequently used designs. They can be obtained at short notice and at reasonable prices.

Non-standard versions are available for special applications.

Contact us!







Tolerances in mm: L: ± 0.15 • W: ± 0.2 • H: + 0.3/-0.2 • LL: ± 1.0 • LØ: ± 0.02

	Name		Order number		Dime	ensions	in mm	ı	Self-heating	Res	ponse time	e in secon	ıds						
Type Des	pe Design Nominal Plastic bag				Design Nom	Design Nominal	Design Nominal P		L	W	Н	LL	LØ	Ice water 0°C	Water: v	= 0.4 m/s	Air: v =	Air: $v = 2 \text{ m/s}$	
	resi	istance							in K/mW	t _{0.5}	to.9	t _{0.5}	to.:						
LN 22	22 Pt	100	32207770	2.3	2.1	0.9	10	0.22	0.4	0.05	0.15	3.0	10						
LN 22	22 Pt	1000	32207772	2.3	2.1	0.9	10	0.22	0.4	0.05	0.15	3.0	10						

	Nan	ne	Order number		Dime	nsions	in mm	ı	Self-heating	Res	ponse time	e in secon	ds
Туре	Design	Nominal	Plastic bag	L	W	Н	LL	LØ	Ice water 0 °C	Water: v	= 0.4 m/s	Air: v =	2 m/s
		resistance							in K/mW	t _{0.5}	to.9	t _{0.5}	to.9
LN	222	Pt 100	32207770	2.3	2.1	0.9	10	0.22	0.4	0.05	0.15	3.0	10
LN	222	Pt 1000	32207772	2.3	2.1	0.9	10	0.22	0.4	0.05	0.15	3.0	10

Tolerance Class F 0.15 over the temperature range $-50\,^\circ$ C to $+300\,^\circ$ C

	Nam	ie	Order number		Dime	nsions	in mn	ı	Self-heating	Res	ponse time	e in secor	ds
Туре	Design	Nominal	Plastic bag	L	W	Н	LL	LØ	Ice water 0 °C	Water: v	= 0.4 m/s	Air: v =	2 m/s
		resistance							in K/mW	t _{0.5}	to.9	t0.5	to.9
LN	222	Pt 100	32207771	2.3	2.1	0.9	10	0.22	0.4	0.05	0.15	3.0	10
LN	222	Pt 1000	32207773	2.3	2.1	0.9	10	0.22	0.4	0.05	0.15	3.0	10

Platinum Temperature Sensor Type M (Medium)

Temperature range $-70 \degree$ C to $+500 \degree$ C, short-term up to +550 °C

Type M (Medium)

Applications

Automotive, white goods, ventilation, heating and energy generation, medical and industrial equipment

Specification DIN EN 60751

Tolerance class

Class F 0.1 Class F 0.15 Class F 0.3

Nominal resistances

100 Ω, 500 Ω, 1000 Ω and 2000 Ω at 0 °C.

Temperature coefficient 3850 ppm/K

Lead wire

Pt coated Ni wire

Connection technology

Suitable for welding, brazing and crimping

Long-term stability

Typical R₀-drift 0.04 % after 1000 h at +500 °C

Vibration resistance

At least 40 g acceleration at 10 to 2000 Hz, depending on mounting method

Shock resistance

At least 100g acceleration with 8 ms half sine wave, depending on mounting method

Insulation resistance > 100 M Ω at +20 °C; $> 2 \text{ M}\Omega \text{ at } +500 \,^{\circ}\text{C}$

Measuring current

At 100 Ω: 0.3 to 1.0 mA

At 500 Ω: 0.1 to 0.7 mA

At 1000 Ω: 0.1 to 0.3 mA

At 2000 Ω: 0.1 to 0.3 mA (self-heating has to be

considered)

Storage life At least 12 months (in original packaging)

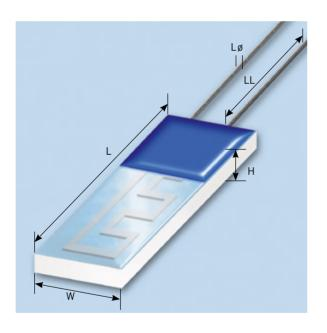
Supply range

The standard types listed in the catalog with their various features are the most frequently used designs. They can be obtained at short notice and at reasonable prices.

Non-standard versions are available for special applications.

Contact us!





	lerance	Class F 0.3	over the tem	perature rang	e –70	°C to +	500°C			TK 3850				
	Nan	ne	Order i	number		Dimer	isions i	in mm		Self-heating	Res	ponse tim	ie in seco	onds
Туре	Design	Nominal	Blister reel	Plastic bag	L	W	Н	LL	LØ	Ice water 0 °C	Water: v	= 0.4 m/s	Air: v :	= 2 m/s
		resistance								in K/mW	t _{0.5}	to.9	t _{0.5}	t0.9
Μ	1020	Pt 100	32208280	32208180	9.5	1.9	0.9	10	0.2	0.2	0.10	0.30	4.0	12
Μ	1020	Pt 1000	32208286	32208191	9.5	1.9	0.9	10	0.2	0.2	0.10	0.30	4.0	12
Μ	620	Pt 2000		32208541	5.9	2.1	0.9	10	0.2	0.3	0.08	0.25	3.7	11.5
М	422	Pt 100	32208520	32208392	3.9	2.1	0.9	10	0.2	0.3	0.07	0.20	3.2	11
Μ	422	Pt 500	32208523	32208414	3.9	2.1	0.9	10	0.2	0.3	0.07	0.20	3.2	11
Μ	422	Pt 1000	32208526	32208499	3.9	2.1	0.9	10	0.2	0.3	0.07	0.20	3.2	11
Μ	416	Pt 100	32208278	32208213	3.9	1.5	0.9	10	0.2	0.4	0.06	0.18	3.1	10.5
М	310	Pt 100	32208721	5014252	3.0	1.0	0.8	10	0.15	0.4	0.04	0.12	2.5	8
М	310	Pt 1000	32208723	5014253	3.0	1.0	0.8	10	0.15	0.4	0.04	0.12	2.5	8
Μ	222	Pt 100	32208718	32208548	2.3	2.1	0.9	10	0.2	0.4	0.05	0.15	3.0	10
Μ	222	Pt 500		32208706	2.3	2.1	0.9	10	0.2	0.4	0.05	0.15	3.0	10
М	222	Pt 1000		32208571	2.3	2.1	0.9	10	0.2	0.4	0.05	0.15	3.0	10
М	220	Pt 100	32208440	32208714	2.3	1.9	0.9	10	0.2	0.4	0.05	0.15	3.0	10
М	213	Pt 100		32207690	1.7	1.25	0.8	10	0.15	0.6	0.04	0.12	2.2	7
Μ	213	Pt 1000		32207695	1.7	1.25	0.8	10	0.15	0.6	0.04	0.12	2.2	7


10	lerance	Class	s F 0.1	5 over the ten	iperature ran	ge – 5	O°C to ·	+300	C		TK 3850				
	Nan	ne		Order r	number		Dimer	isions i	in mm		Self-heating	Res	sponse tim	e in seco	onds
Туре	Design	Non	ninal	Blister reel	Plastic bag	L	W	Н	LL	LØ	Ice water 0 °C	Water: v	= 0.4 m/s	Air: v :	= 2 m/s
		resis	tance								in K/mW	t _{0.5}	t _{0.9}	t _{0.5}	t _{0.9}
Μ	1020	Pt	100	32208429		9.5	1.9	0.9	10	0.2	0.2	0.10	0.30	4.0	12
М	1020	Pt	1000	32208439		9.5	1.9	0.9	10	0.2	0.2	0.10	0.30	4.0	12
М	422	Pt	100	32208521	32208498	3.9	2.1	0.9	10	0.2	0.3	0.07	0.20	3.2	11
Μ	422	Pt	500	32208524	32208501	3.9	2.1	0.9	10	0.2	0.3	0.07	0.20	3.2	11
М	422	Pt	1000	32208527	32208503	3.9	2.1	0.9	10	0.2	0.3	0.07	0.20	3.2	11
М	416	Pt	100	32208279	32208216	3.9	1.5	0.9	10	0.2	0.4	0.06	0.18	3.1	10.5
М	310	Pt	100	32208725	5014254	3.0	1.0	0.8	10	0.15	0.4	0.04	0.12	2.5	8
М	310	Pt	1000	32208727	5014255	3.0	1.0	0.8	10	0.15	0.4	0.04	0.12	2.5	8
М	222	Pt	100		32208550	2.3	2.1	0.9	10	0.2	0.4	0.05	0.15	3.0	10
М	222	Pt	1000		32208572	2.3	2.1	0.9	10	0.2	0.4	0.05	0.15	3.0	10
М	220	Pt	100	32208465	32208715	2.3	1.9	0.9	10	0.2	0.4	0.05	0.15	3.0	10
М	213	Pt	100		32207691	1.7	1.25	0.8	10	0.15	0.6	0.04	0.12	2.2	7



Tolerances in mm: L: ± 0.15 (M 213: L: ± 0.25) • W: ± 0.15 (at X 22: W: ± 0.2) • H: + 0.3 /-0.2 • LL: ± 1.0 • LØ: ± 0.02

To	lerance	Class F 0.1	over the temp	perature rang	e 0°C	to +15	0°C			TK 3850				
	Nan	ne	Order r	number		Dimer	isions i	n mm		Self-heating	Res	sponse tim	ie in seco	onds
Туре	Design	Nominal	Blister reel	Plastic bag	L	W	Н	LL	LØ	Ice water 0 °C	Water: v	= 0.4 m/s	Air: v :	= 2 m/s
		resistance								in K/mW	t _{0.5}	t _{0.9}	t _{0.5}	t _{0.9}
М	1020	Pt 100	32208428		9.5	1.9	0.9	10	0.2	0.2	0.10	0.30	4.0	12
М	1020	Pt 1000	32208483		9.5	1.9	0.9	10	0.2	0.2	0.10	0.30	4.0	12
М	422	Pt 100	32208522	32208500	3.9	2.1	0.9	10	0.2	0.3	0.07	0.20	3.2	11
М	422	Pt 500		32208502	3.9	2.1	0.9	10	0.2	0.3	0.07	0.20	3.2	11
М	422	Pt 1000		32208537	3.9	2.1	0.9	10	0.2	0.3	0.07	0.20	3.2	11
М	416	Pt 100		32208217	3.9	1.5	0.9	10	0.2	0.4	0.06	0.18	3.1	10.5
М	222	Pt 100		32208551	2.3	2.1	0.9	10	0.2	0.4	0.05	0.15	3.0	10
М	222	Pt 1000		32208707	2.3	2.1	0.9	10	0.2	0.4	0.05	0.15	3.0	10
М	220	Pt 100	32208466		2.3	1.9	0.9	10	0.2	0.4	0.05	0.15	3.0	10
М	213	Pt 100		32207692	1.7	1.25	0.8	10	0.15	0.6	0.04	0.12	2.2	7





Platinum Temperature Sensor MR 828 and 845

Temperature range $-70\ensuremath{\,^\circ C}$ to $+500\ensuremath{\,^\circ C}$ (continuous operation), short-term up to $+550\ensuremath{\,^\circ C}$

Note

Other tolerances and

available on request.

values of resistance are

Applications

Analytical and medical equipment, chemical plants and mechanical equipment

Specification DIN EN 60751

Tolerance class Class F 0.3

Nominal resistances 100 Ω , 500 Ω and 1000 Ω at 0 °C

Temperature coefficient

3850 ppm/K

Lead wire Pt clad Ni wire

Connection technology

Welding, brazing and crimping

Long-term stability

Typical R₀-drift 0.1 % after 1000 h at +500 °C

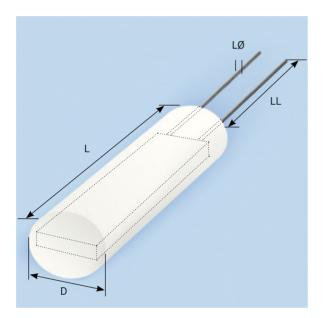
Vibration resistance According to DIN EN 60751

Insulation resistance > 100 M Ω at +20 °C; > 2 M Ω at +500 °C

 $\begin{array}{l} \mbox{Measuring current} \\ 100 \ \Omega: \ 0.3 \ to \ 1.0 \ mA \end{array}$

500 $\Omega{:}$ 0.1 to 0.7 mA

1000 Ω : 0.1 to 0.3 mA (self-heating has to be considered)



Contact us!


RoHS

Tolerance Class F 0.3 over the temperature range –70 °C to +500 °C

	Name		Order number	Dimension	Self-heating	Res	oonse tim	e in seco	onds
Туре	Design	Nominal	Blister reel	in mm	Ice water 0 °C	Water: v :	= 0.4 m/s	Air: v =	= 2 m/s
		resistance			in K/mW	t _{0.5}	to.9	to.5	to.9
MR	828	Pt 100	32209340		0.05	0.9	2.7	12.3	39.5
MR	828	Pt 1000	32209342	L=8 D=2.8 LL=6	0.05	0.9	2.7	12.3	39.5
MR	828	2 Pt 100	32209343	LØ=0.2	0.16	0.9	2.7	12.3	39.5



Tolerances in mm: L: ± 0.25 • D: ± 0.3 • LL: + 2 /-1 • LØ: ± 0.01



Platinum Temperature Sensor Type H (High)

Temperature range $-70 \degree$ C to $+750 \degree$ C (HL), -70 °C to +850 °C (HD), -40 °C to +900 °C (HDA)

Applications

Used in applications with high consumption volumes, typically in the automotive, white goods, heating power and process technology fields

Specification

DIN EN 60751 HNE specification

Tolerance class

Class F 0.3 Class F 0.6

Nominal resistances $100\,\Omega$ and $1000\,\Omega$

at 0°C

Temperature coefficient

3850 ppm/K (HL, HD) 3770 ppm/K (HDA)

Lead wire PtPd, PtNiCr, Pt leads

Connection technology

Suitable for welding and brazing

Long-term stability

HL: 1000 h at +750 °C (energized)* HD: 1000 h at +850 °C (energized, open)*, 1000 h at +650 °C (energized in MI)* *Smaller than DIN EN 60751 HDA: 500 h at +900 °C** 500 cycles: room temperature (+25 °C), to +900 °C** **(5V, pre-resistor 1000 Ω), R₀ typical < 2.5 K

Vibration resistance

At least 40 g acceleration at 10 to 2000 Hz, depending on mounting method

Shock resistance

At least 100 g acceleration with 8 ms half sine wave, depending on mounting method

Environmental conditions

Up to +600 °C, fitting in cleaner MI version is also possible, above +600 °C no reducing atmospheres, air access must be ensured.

HD version: Up to +650°C, fitting in cleaner MI version is also possible, above +650 °C no reducing atmospheres, air access must be ensured.

Insulation resistance

> 100 M Ω at +20 °C: > 2 MΩ at +650 °C

Measuring current

100 Ω: 0.3 to max. 1 mA

200 Ω: +20 °C max. 5.0 mA;

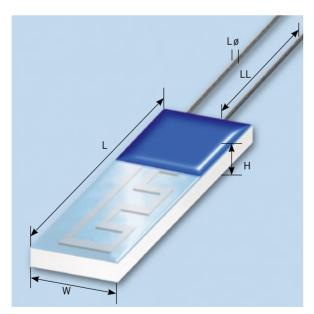
+900 °C max. 2.8 mA (self-heating has to be considered)

1000 Ω:

0.1 to max. 0.3 mA (self-heating has to be considered)

Storage life

At least 12 months (in original packaging)



Supply range

The standard types listed in the catalog with their various features are the most frequently used designs. They can be obtained at short notice and at reasonable prices.

Non-standard versions are available for special applications.

Contact us!



Type H (High)

To	lerance	Class F 0.6	over the tem	perature rang	e –70	°C to -	⊦750°C	;, TK =	3850 p	pm/K				
	Nam	ne	Order r	umber		Dime	nsions	in mm		Self-heating	Res	ponse time	in secor	nds
Туре	Design	Nominal	Please	Leads material	L	W	Н	LL	LØ	Ice water 0 °C	Water: v	= 0.4 m/s	Air: v =	2 m/s
		resistance	ask							in K/mW	t _{0.5}	t _{0.9}	t _{0.5}	t _{0.9}
HL	220	Pt 1000	32208779	PtNiCr	2.3	1.9	1.0	8	0.2	0.2	≤ 0.05	≤ 0.14	≤ 3	≤ 10

Tolerances in mm:

L: ± 0.15 • W: ± 0.15 • H: ± 0.3 • LL: ± 1.0 • LØ: ± 0.04

Tolerance Class F 0.3 over the temperature range -70 °C to +650 °C; TK = 3850 ppm/K and

	Nam	ne	Order n	umber		Dime	nsions	in mn	ı	Self-heating	Res	ponse time	e in secon	ıds
Туре	Design	Nominal	Please	Leads material	L	W	Н	LL	LØ	Ice water 0 °C	Water: v :	= 0.4 m/s	Air: v =	2 m/s
		resistance	ask							in K/mW	t _{0.5}	to.9	t _{0.5}	t _{0.9}
HD	421	Pt 100	32208228	Pt	4.1	2.2	1.2	6	0.25	0.2	0.05	0.17	3.3	13

Tolerances in mm:

L: ± 0.3 • W: + 0.3 /- 0.2 • H: ± 0.3 • LL: ± 1.0 • LØ: ± 0.04

	Nan	ne	Order r	umber		Dime	nsions	in mm	1	Self-heating	Res	ponse time	e in secor	ıds
Туре	Design	Nominal	Please	Leads material	L	W	Н	LL	LØ	Ice water 0 °C	Water: v	= 0.4 m/s	Air: v =	2 m/s
		resistance	ask							in K/mW	t _{0.5}	to.9	t _{0.5}	to.9
HDA	420	Pt 200	32208775	5052797	3.9	1.9	1.0	3.7	0.25	0.2	0.05	0.17	3.3	11


L: ± 0.15 • W: ± 0.2 • H: ± 0.3 • LL: + 0.3/- 0.2 • LØ: ± 0.02


YAGEO Nexensos-Sensors up to +1000°C

Please ask for projects for sensors up to +1000°C



Platinum Sensors for electronic circuits





Precision, safety and long-term stability are critical success factors for the development and production of applications and solutions requiring high-accuracy temperature measurements.

The outstanding properties of the sensor components, combined with the capacity for high quality, high volume production, provide our customers with the ability to enhance their own products with the benefits of platinum sensor technology. Standardized designs also allow for automated processing; a key advantage for cost reduction. Platinum sensor components used in the process technology, power & energy management, home appliances, automotive technology, electronics, and life science take advantage of these benefits.

The close partnership with our customers is of the highest importance; it provides the basis for our unique achievements. With our own basic research capability, and in close collaboration with universities and research institutes, we create the prerequisites for your innovative and future-oriented applications.

With extensive experience and expertise in the field of structured thin platinum films, YAGEO Nexensos is your contact partner for cutting-edge sensor solutions.



Platinum Temperature Sensor SMD Temperature range $-50 \degree$ C to $+150 \degree$ C*

Long-term stability

Max. R₀-drift 0.06 %

Insulation resistance > 10 MΩ at +20 °C

Measuring current At 100 Ω:

0.3 to 1.0 mA

At 1000 Ω:

considered)

Application

Storage life

wave

0.1 to 0.3 mA

(self-heating has to be

Face-up mounting:

Reflow soldering or wave

soldering, e.g. double

At least 12 months

(in original packaging)

after 250 h at +150 °C

SMD

Tolera	nce Class F O.	6 over the tem	perature range –	50°C to	+150°C	*; R ₀ : ±	0.24%		Fac	e up		
	Name		Order number	Dime	nsions i	n mm		Self-heating	Resp	onse tim	e in sec	conds
Туре	Design	Nominal	Blister reel	L	W	Н	D	Ice water 0°C	Water: v	= 0.4 m/s	Air: v =	= 2 m/s
		resistance						in K/mW	t _{0.5}	t _{0.9}	to.5	t _{0.9}
SMD	1206 V	Pt 100	32207589	3.2	1.6	0.6	0.5	0.4	0.15	0.30	3.5	10
SMD	1206 V	Pt 1000	32207594	3.2	1.6	0.6	0.5	0.4	0.15	0.30	3.5	10
SMD	0805 V	Pt 100	32207604	2.3	1.4	0.6	0.5	0.8	0.10	0.25	2.5	8
SMD	0805 V	Pt 1000	32207614	2.3	1.4	0.6	0.5	0.8	0.10	0.25	2.5	8
SMD	0805 V	Pt 10000	32208655	2.3	1.4	0.6	0.5	0.8	0.10	0.25	2.5	8
SMD	0603 V	Pt 1000	32207637	1.7	0.9	0.45	0.3	0.8	0.10	0.25	2.5	8

Tolerance Class E.0.3 over the temperature range -50° C to $\pm 150^{\circ}$ C^{*} R $\rightarrow \pm 0.12^{\circ}$

Turura	100 010331 0.		iperature range –t		+100 0	, n ₀ . ±	0.12 /0	14001	ιh			
	Name		Order number	Dime	nsions i	in mm		Self-heating	Resp	onse tim	e in sec	conds
Туре	Design	Nominal	Blister reel	L	W	Н	D	Ice water 0°C	Water: v	= 0.4 m/s	Air: v =	= 2 m/s
		resistance						in K/mW	t _{0.5}	t _{0.9}	t _{0.5}	t _{0.9}
SMD	1206 V	Pt 100	32207590	3.2	1.6	0.6	0.5	0.4	0.15	0.30	3.5	10
SMD	1206 V	Pt 1000	32207595	3.2	1.6	0.6	0.5	0.4	0.15	0.30	3.5	10
SMD	0805 V	Pt 100	32207605	2.3	1.4	0.6	0.5	0.8	0.10	0.25	2.5	8
SMD	0805 V	Pt 1000	32207615	2.3	1.4	0.6	0.5	0.8	0.10	0.25	2.5	8
SMD	0603 V	Pt 1000	32207638	1.7	0.9	0.45	0.3	0.8	0.10	0.25	2.5	8

* Application temperatures of +150 °C are only possible with the use of expansion-matched circuit board material (Up to +130 °C with circuit board material not matched for expansion)

Applications

Temperature detection on circuit boards, designed for automatic assembly in large-scale applications

Specification DIN EN 60751

Tolerance class Class F 0.3 Class F 0.6

Nominal resistances 100 Ω, 1000 Ω at 0°C

Temperature coefficient 3850 ppm/K

Connection technology

SMD-V: galvanic tin plated with Ni-barrier

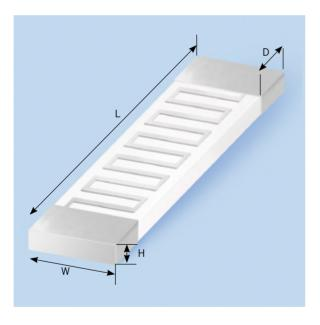
Supply range

The standard types listed in the catalog with their various features are the most frequently used designs. They can be obtained at short notice and at reasonable prices.

Non-standard versions are available for special applications.

Contact us!







Tolerances in mm: L: ± 0.2 • W: ± 0.2 • H: ± 0.1 • D: ± 0.2

Platinum Temperature Sensor SMD Solderability test of SMD sensor elements

Platinum Temperature Sensor SMD-SC Temperature range $-50 \degree$ C to $+200 \degree$ C

Measuring current

considered)

(bonding)

process.

(see above).

(sintering)

Recommendation:

1000 Ω: 0.1 to 0.3 mA

(self-heating has to be

wire ultrasonic bonding

Heraeus AI H11 thick wires (Ø 300 µm). All tests were

done with recommended wire

Back side metallization

AgPd surface in thick

sintering process.

Heraeus sinter paste

recommended paste

(see above).

(ASP 338 and 043 series).

All tests were done with

Recommendation:

film technology for silver

Mounting conditions

Layout of the circuit board: Benchmarker II 150 Qm (Material FR4 35 Qm Cu, size 190.5 x 127 x 1.5 mm)

Circuit board surfaces: chem. Ag, Cu OSP, NiAu, chem. Sn

Soldering paste: F640 SA30C5-89 M30 (Material SnAgCu 96.5/3.0/0.5)

Types tested

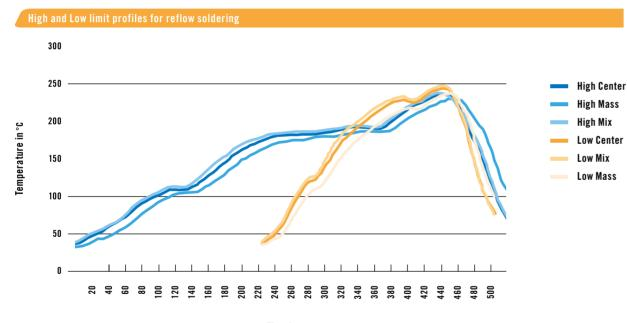
Pt 1000 SMD- V 0603 Pt 1000 SMD- V 0805 Pt 1000 SMD- V 1206

Soldering conditions

Limit profiles: Atmosphere: High and Low Nitrogen and air

Result

All tested components exhibit sufficient wetting under the High and Low limit profiles, based on a visual solder joint inspection.



Time in sec

High and Low limit profiles for reflow soldering

	Peak (max.	temperature)	Time over +2	217℃ in sec
	High	Low	High	Low
Center ¹	+237 °C	+245℃	60	92
Mass ²	+231 °C	+238℃	49	68
Mix ³	+238°C	+248°C	65	103

Center¹: Position of temperature sensor in the centre of the circuit board

Mass²: Position of the temperature sensor on a large mass on the circuit board

Mix³: Position of temperature sensor left and right on the circuit board

High limit profile: Total throughput time 520 sec Low limit profile: Total throughput time 280 sec

Applications

Temperature detection on power electronics modules for industry and automotive

Specification DIN EN 60751

Tolerance class F 0.6

Nominal resistance 1000 Q at 0°C

Temperature coefficient 3850 ppm/K

Long-term stability

Max. R_0 -drift $\leq 0.23\%$ after 1000 h at +200 °C, $\geq 0.1 \text{ mA}$ after 1000 h at +85 °C, 85% r.F. after 1000 cycles at +150°C/-40°C

Self-heating

< 0.4 K/mW (unassembled)

Insulation resistance

Tolerances in mm:

> 1000 MΩ at +20 °C



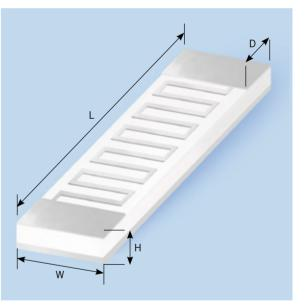
L: $\pm 0.15 \cdot W: \pm 0.15 \cdot H: \pm 0.15 \cdot D: \pm 0$

Supply range

SMD-SC 1206 is delivered on a wafer frame, which enables automated pick-and-place and protects the substates at the best until processing.


Contact us!





Tolerance class F 0.6 over the temperature range -50°C to +200°C

	Nam	e	Order number	Dimensions in mm				
Гуре	oe Design Nomin		Substrate on wafer frame	L	W	Н	D	
		resistance	in plastic bag					
MD	1206 SC	Pt 1000	5033344	3.1	1.5	0.55	0.79	



Platinum Temperature Sensor SMD-FC

Temperature range -50 °C to +150 °C on ceramic hybrid up to +170 °C

Applications Hybrid circuits

Specification DIN EN 60751

Tolerance class Class F 0.3

Nominal resistances $100~\Omega$ and $1000~\Omega$

at 0°C

Temperature coefficient 3850 ppm/K

Connection technology Silver alloy

Long-term stability

 R_0 -drift $\geq 0.06\%$ after 1000 h at +170°C

Insulation resistance

> 10 MΩ at +20°C $> 1 M\Omega$ at +170 °C (glass coverage)

Measuring current

At 100 Ω: 0.3 to 1.0 mA

At 1000 Ω: 0.1 to 0.3 mA (self-heating has to be considered)

Environmental conditions

Unhoused only in dry environment

Processing instructions

Mounting using SMD pick-&-place machines is recommended. When mounting on PCB circuits, the expansion properties of the sensor and carrier material must be taken into account.

Storage life

At least 12 months (in original packaging)

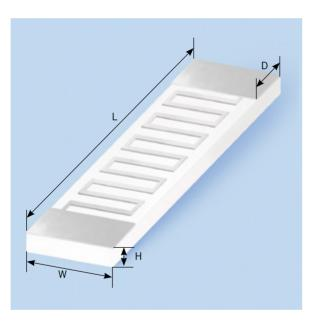
Supply range

The standard types listed in the catalog with their various features are the most frequently used designs. They can be obtained at short notice and at reasonable prices.

Non-standard versions are available for special applications.

Contact us!






Name Order number Dimensions in m Design Blister reel W Туре Nominal 1 resistance SMD 2.1 1.35 0805 FC Pt 100 32208595 SMD 0805 FC Pt 1000 32208570 2.1 1.35

SMD-FC

Tolera	nce Class F 0.3	3 over the tem	perature range –	50°C to	+170°C	*; R ₀ : ±	0.12 %			Face	down	
	Name		Order number	Dime	ensions ir	n mm		Self-heating	Res	oonse tim	e in seco	onds
Туре	Design	Nominal	Blister reel	L	W	Н	D	Ice water 0°C	Water: v = 0.4 m/s		Air: $v = 2 \text{ m/s}$	
		resistance						in K/mW	t _{0.5}	to.9	t _{0.5}	to.9
SMD	0805 FC	Pt 100	32208594	2.1	1.35	0.4	0.4	0.8	0.10	0.25	2.5	8
SMD	0805 FC	Pt 1000	32208569	2.1	1.35	0.4	0.4	0.8	0.15	0.25	2.5	8



Tolerances in mm: L: ± 0.15 • W: ± 0.15 • H: ± 0.05 • D: ± 0.2




R ₀ : ±	0.24%		Face down					
mm		Self-heating	Resp	onds				
Н	D	Ice water 0°C	Water: v = 0.4 m/s		Air: v =	: 2 m/s		
		in K/mW	t _{0.5}	t _{0.9}	t _{0.5}	t _{0.9}		
0.4	0.4	0.8	0.10	0.25	2.5	8		
0.4	0.4	0.8	0.15	0.25	2.5	8		

Sensor elements on a PCB

Platinum Temperature Sensor PCB Temperature range -40 °C to +150 °C







The temperature sensor market sets a large number of stringent requirements for the development of individual and specific solutions. By way of close and coordinated cooperation from the beginning of the development process, to the series production in highest quantities, we offer our customers the opportunity to combine our strengths to maximize results.

Examples of products developed in collaboration with our customers include temperature sensors for installation in ovens and sealed cooktops, engine-oil condition sensors subject to strong vibrations, calorimetric measurement instruments, as well as in resistance thermometers for the process industry. We have been also successful in implementing custom designed platform chips that incorporate sensors and heating elements in a single component.

Production quality is particularly important to us. The production processes are continually optimized via the principle of continuous improvement, helping us to provide our partners with high quality, low-cost competitive solutions.

Applications

Automotive, white goods, ventilation, heating and energy generation, medical and industrial equipment

Track resistance

Meander: 0,06 Ω PCB 1325.4: 0.07 Ω

Thermal fatigue resistance ≤ 0.1 K after 1000 changes 0°C/+150°C in air

Specification DIN EN 60751

Tolerance class Classs F 0.3 Group selection 0.2 K

Nominal resistances 100 Ω , 500 Ω and 1000 Ω at 0 °C

Temperature coefficient 3850 ppm/K

Long-term stability

< 0.1 K after 1000 h at +150 °C (energized: Pt 100: 1.0 mA; Pt 500: 0.7 mA; Pt 1000: 0.3 mA)

Measuring current

100 Ω: 0.3 to 1.0 mA

500 Ω: 0.1 to 0.7 mA

 1000Ω : 0.1 to 0.3 mA (self-heating has to be considered) Cu connection pad with chem. Sn surface Connection technology

Connection technology

Chip is soldered lead-free Connection pads are ready for lead-free soldering

Self-heating 0.15 K/mW in ice water

Response time

With SMD 0805 Water (v = 0.4 m/s): $t_{0.5} = 0.05$ sec; $t_{0.9} = 0.1$ sec Air (v = 2 m/s): $t_{0.5} = 1.5$ sec; $t_{0.9} = 5$ sec

Processing

Suitable for wave soldering and soft soldering

Note


Other tolerances and resistance values are available on request.

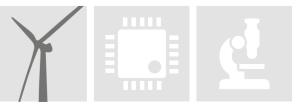


This platinum temperature sensor on a printed circuit board has been specially designed for use in calorimetry. When designing these sensors, the stringent requirements of this sector with regard to precision, long-term stability, cost minimization as well as the option for fully automatic further processing were of prime concern. The temperature sensor in an SMD model forms the active measurement element on a PCB. The chip is connected with the terminal faces via meandering circuit board conductors in order to reduce heat dissipation and to prevent corruption of the measurement results. Prepared as a cable probe, it is suitable for a wide range of applications within a temperature range of -40 °C to +150 °C.

Contact us!

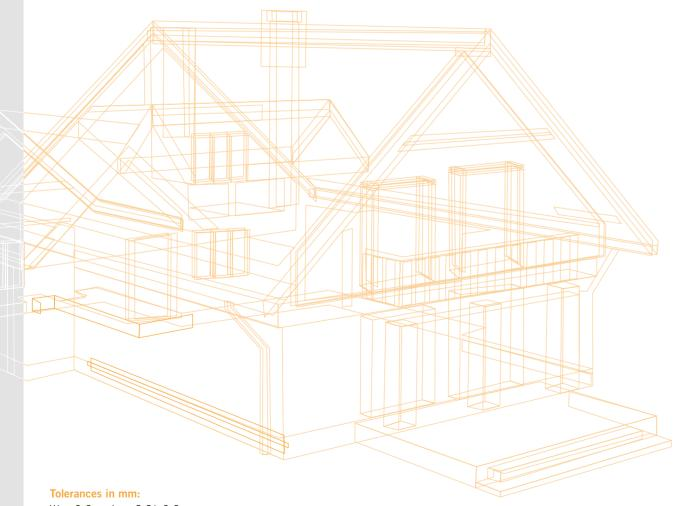






Platinum Temperature Heater H 540 S Temperature range -25 °C to +800 °C, short-term to +850 °C

	Name		Order number	Dime	nsions	in mm	Self-heating Assembled in VA tube d=5.2 mm	Response tim Assembled in VA	
Туре	Design	Nominal	Blister reel	L	W	Н	Ice water 0 °C	Air: $v = 2 \text{ m/s}$	
		resistance					in K/mW	t _{0.5}	t _{0.9}
PCB	2225	Pt 100	30201075	22	2.5	0.9	0.2	3	8
PCB	2225	Pt 1000	30201063	22	2.5	0.9	0.2	3	8
PCB	2240	Pt 500	30201069	22	4.0	0.9	0.2	3	8
PCB	2240	Pt 1000	30201067	22	4.0	0.9	0.2	3	8
PCB	1325.4	Pt 500	30201107	13	2.5	1.0	0.2	3	8
PCB	1325.4	Pt 1000	30201106	13	2.5	1.0	0.2	3	8



Applications

Precice heating of fluids, gases and solids

Specifiation and

tolerance range Characteristic based on DIN EN 60751 Tolerance: +/- 0,5 Ω at 0°C

Long-term stability

Max. R_0 -drift +/- 0,5 Ω after 1000 h at +700 °C, 3 W after 10000 cycles 40 s on/off (room temperature up to +700 °C)

Heating current Max. 1000 mA

Nominal resistance 12 Ω at 0 °C

Temperature coefficient 3850 ppm/K

Lead wire

Pt-wire, Ø 0,25 mm, 6 mm

Connection technology

Suitable for welding and brazing

Heating voltage Max. 24 V (consider

temperature-dependent resistance)

Maximum temperature

+800°C, short-term up to +850°C (1 hour)

Heating time

 \geq 12 seconds from +25 °C to +700 °C Test conditions: Not installed in still air at room temperature

Tolerances in mm: L: $\pm 0.2 \bullet W: \pm 0.2 \bullet H: \pm 0.3 \bullet LL: \pm 1 \bullet L\emptyset: \pm 0.02$




W: - 0.2 • L: + 2.2/-0.2

Supply range

H 540 S offers a great temperature range, making it deployable for many applications. Customized designs can be considered to suit very large requirements.


Contact us!







Heater H 540 S: Temperature range –25 °C to +800 °C


	Nan	пе	Order number	Dimensions in mm					
ype	Design Nominal		Plastic bag	L	W	Н	LL	LØ	
		resistance							
Н	540 S	Pt12	5084080	5.2	3.9	1	6	0.25	




Solutions and Sensor Modules for Customized Applications










The range of applications using the Pt thin-film technology extends well beyond the manufacture of classic Pt temperature sensors.

The multi-functionality concept utilizing platinum thin-film technology has been applied to create sensor modules. The designs range from straightforward single-chip sensor/heater combinations, to complex multiple feature chips containing sensors, heaters, electrodes, and other components. For our customers, there is also an option to apply sensitive layers on the electrode: Through the use of metal oxides, for example, multi-sensor platforms become gas sensors capable of measuring concentrations of oxygen, carbon monoxide, nitrogen or methane, down to the ppm range.

In addition to applications in gas and humidity measurement, platform chips customized for aqueous media analysis in biomedical technology applications, and other similar applications, are possible. YAGEO Nexensos, a specialist and leader in platinum thin-film technology, is your first contact and development partner in the area of multi-sensor platforms with custom designed Pt structures for sensors, heaters or electrodes in mono- or multi-layer design.

Contact us!



37

YAGEO Nexensos GmbH

Reinhard-Heraeus-Ring 23 63801 Kleinostheim, Germany www.yageo-nexensos.com

YAGEO Nexensos worldwide

Nexensos.germany@yageo.com Nexensos.china@yageo.com Nexensos.japan@yageo.com Nexensos.korea@yageo.com

